# Data recorded by Power Predictor

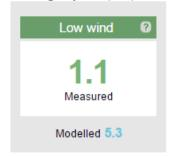
Feb 2015



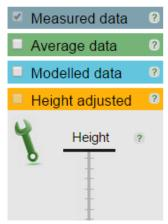
### **Wind Data**

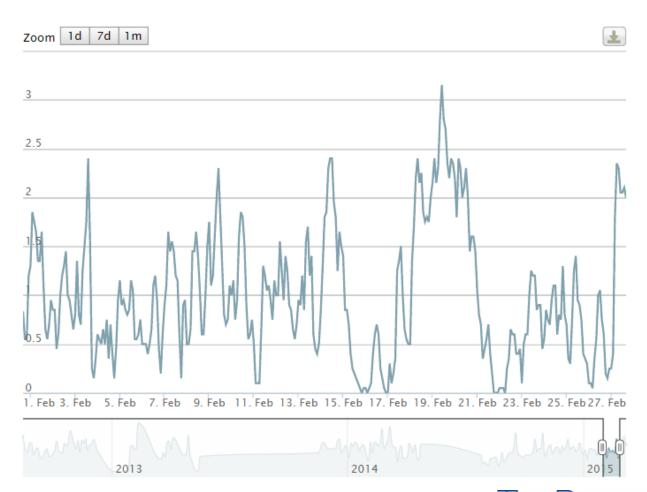
Take a look at your wind speed

#### Average speed (m/s)



#### See on graph







# **Wind Direction**

What is the prevailing wind? How often does it change?

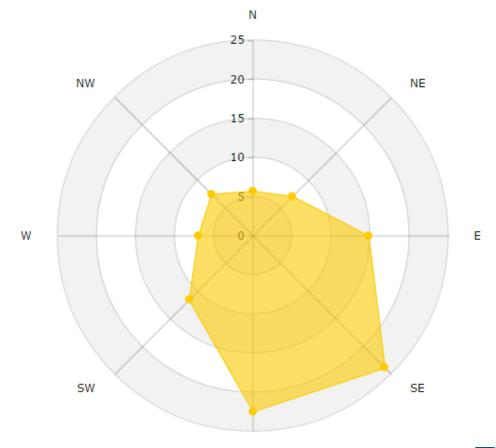
chart by amcharts.com

#### Prevailing direction



#### **Directions**

N	5.7%
NE	7.1%
Е	14.8%
SE	23.8%
S	22.5%
SW	11.5%
W	7.0%
NW	7.5%



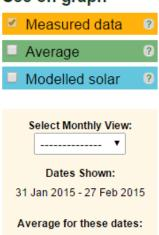
## **Solar Data**

See how the solar irradiation varies

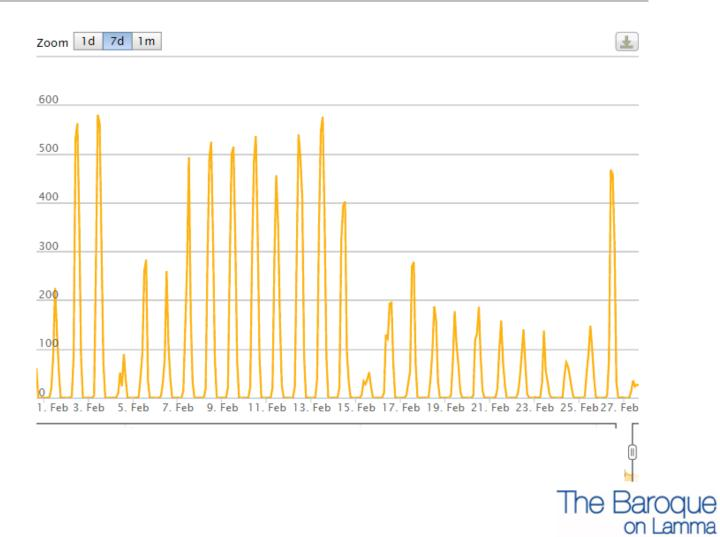
#### Average solar (W/m<sup>2</sup>)



#### See on graph



75.1W/m<sup>2</sup>



南丫島博寮港計劃

# Please stay tuned for Mar's data! Thank you!!

